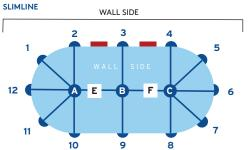
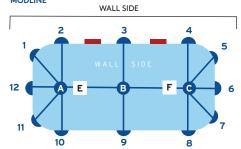
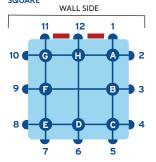


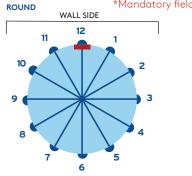
## Kingspan Tank Order

Date:		Name:*			Client Contact Number:*			
Delivery Required?  (please tick)  Yes No		Delivery Address:*			Delivery Contact Number:*			
		Mailing Address: (if different from above)			PO number:			
Special Instruction	ns:							
Tank Shape: (select one)	Slimline Modline Square Round	Width:	Length: (not required for Round or Square tanks)	Height:		Tank Colour: (refer to website)		
Fittings (Please refer to the tank	Outlet: (	placed low on tank side)	Inlet: (placed in lid of tank)	Overflow or High-Flow: (placed high up on tank side)				
diagrams and use the nut to select where fittings a be placed)	mbers re to							
PUMP - Evolution: Yes No Position at: E or F				Other Accessories:				
Other Pump Type: (if not an evolution pump but a pump is required)				Pump Cover: (required only for external pumps)				
SLIMLINE		MODLINE		SQUARE		R	OUND	*Mandatory fields









IRRIGATIONBOX sales@irrigationbox.com.au www.irrigationbox.com.au

Kingspan Water & Energy Pty Limited 3 Herbert Place Smithfield, NSW 2164